



taking

Fantastic!

# **OSAKA** 2020 **AMAZING PASS**

**Cenic!** 

# entrance to more than 40 tourist attractions!!

# **Unlimited rides** on trains and buses

# Special benefits at about 90 facilities and shops Amazing deals!



Stunni



**1-day Pass** ¥**2,800** [Osaka Area Edition]

Usable for 1 day Railway companies and routes available for the 1-day Pass O All Osaka Metro and Osaka City Bus services (except some bus routes) O Hankyu Railway ·Osaka Umeda – Kanzakigawa, Osaka Umeda – Mikuni, Osaka Umeda - Aikawa, Shimoshinjo - Tenjimbashisuji

O Keihan Electric Railway

C Kintetsu Railway O Nankai Electric Railway ...

6-chome C Hanshin Electric Railwav… Osaka Umeda – Amagasaki, Osaka Namba – Amagasaki Yodoyabashi – Sembayashi, Nakanoshima – Temmabashi Osaka Namba – Imazato, Osaka Abenobashi – Yata Namba – Sakai, Namba – Nakamozu, Shiomibashi – Kishinosato-Tamade

10000000000000000

Veryuseful Guide & Coupon applis available too!!

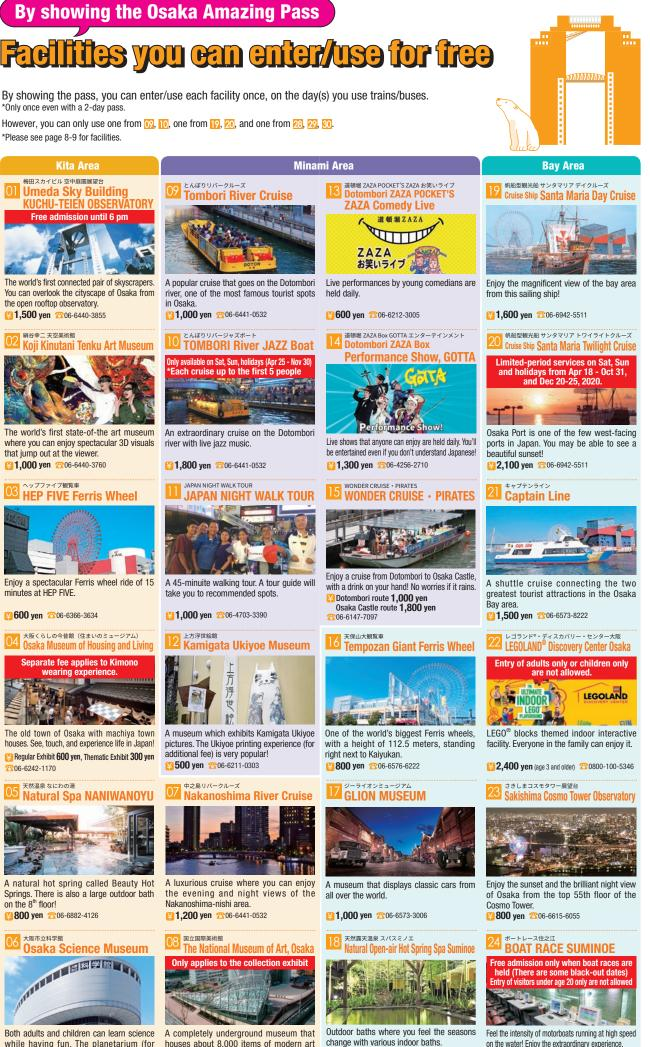


≫Railway companies and routes available for the 2-day Pass O All Osaka Metro and Osaka City Bus services (except some bus routes)

\*Prices are the same for adults and children. Released > April 1, 2020 – March 31, 2021 [Valid: April 1, 2020 – April 30, 2021]

See the website for details. Osaka Amazing Pass O https://www.osp.osaka-info.jp/en/





Both adults and children can learn science while having fun. The planetarium (for additional fee) is also popular. (3400 ven 300-6444-5656

works from home and abroad.

1430 ven 7506-6447-4680

on the water! Enjoy the extraordinary experience. Admission 100 yen, Paid seating for race watching(B seat) 1,500 yen 206-6682-6212

Weekdays 670 yen, Sat, Sun and holidays 770 yen

706-6685-1126



\*The information listed here is as of April 2020. Contact the facility for details such as closed days and schedule of special exhibits.

\*For special exhibits, extra charges are required. Also, during the special exhibit, admission to the regular exhibit only may not be allowed. Please confirm with each facility for details. \*In general, Osaka Amazing Pass cannot be used in conjunction with other discount offers.

大阪城天守閣

and the observatory.

106-6941-3044

200 yen 206-6941-1717

1,200 yen 206-6755-4466

大阪水上バス アクアライナー

55-minute cruise!

1,740 yen 206-6942-5511

大川さくらクルーズ

12

Caresta March

1,200 yen 206-6942-5511

Public Hall are must-sees!

ship.

¥1,500 yen 206-6942-5511

大阪城 西の丸庭園





Founded in 593. It is the first state temple of Japanese Buddhism in Japan constructed by Prince Shotoku. 300 yen each 206-6771-0066



A downtown oasis inside Nagai Park. You can fully enjoy flowers and trees of the



ALL STANDARD

You can enjoy learning about the intercommunication between people and nature.

300 ven 706-6697-6221

### Sakai Area

You cannot take Nankai Electric Railway trains with the 2-day pass. If you are visiting a facility in the Sakai area with the 2-day pass, you need a separate fare to go to the nearest station.

#### さかい利品の杜 Sakai Risho no Mori



A museum about Sakai, the birthplace of tea master Sen-no-Rikyu and poet Yosano Akiko. Admission 300 yen, green and sweets served while seated at tables 500 yen

**3072-260-4386** 

#### 堺市博物館 Sakai City Museum



A museum closest to Mozu Tombs that have been registered as World Cultural Heritage Sites

¥200 yen 2072-245-6201

#### 堺市立町家歴史館 清学院 Sakai Municipal Machiya Historical Muceum



A terakova (temple school) where Ekai Kawaguchi learned, who is the first Japanese citizen to enter Tibet across the Himalayas. 100 yen 2072-228-1501



The main building is one of very few early Edo townhouses built just after the Summer Campaign of the Siege of Osaka in 1615. **200 yen** ☎072-224-1155

### Expo'70 Commemorative Park Area

Separate fares are required for Kita-Osaka Kyuko and Osaka Monorail, and also for the sections on Hankyu Railway and Keihan Electric Railway that are not covered by the pass.





A park full of nature and nice view, with the Tower of the Sun in the center!

260 ven 206-6877-7387



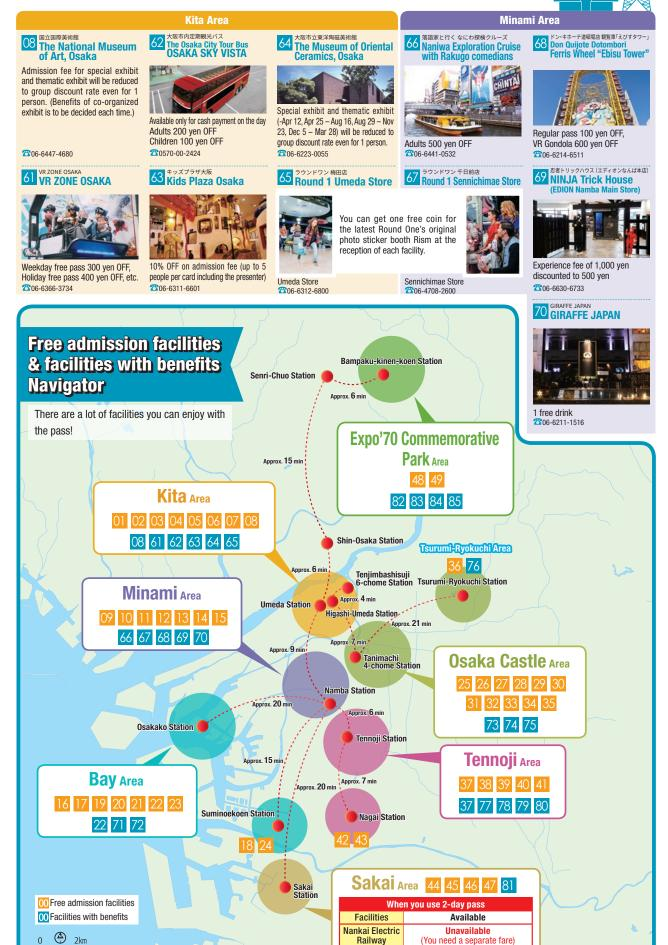
The highest Ferris wheel in Japan. All seethrough structure allows you to see the cityscape of Osaka. 1.000 yen 206-6170-3246



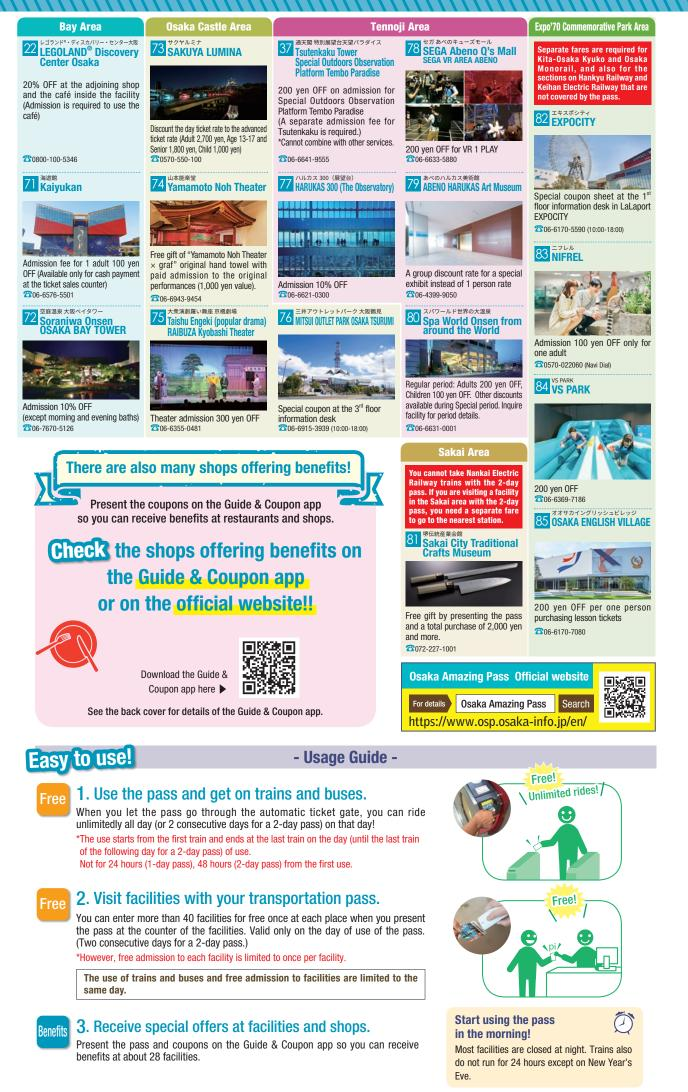
### By showing the Osaka Amazing Pass and a coupon

### **ere vou**

Present the pass and coupons on the Guide & Coupon app so you can receive benefits at about 28 facilities. \*Usable many times until April 30, 2021. \*See the back cover for details of the Guide & Coupon app. \*Please see page 10-11 for facilities.



Railway



## With a 1-day Osaka Amazing Pass (Osaka Area Edition)

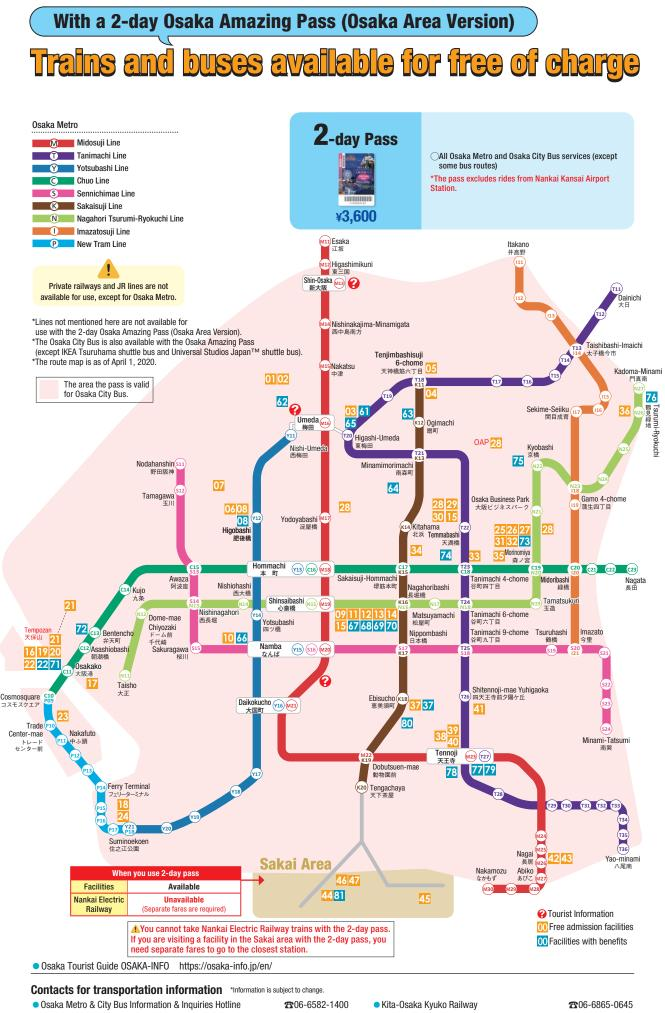
Trains and buses available for free of charge

Osaka Metro		All Osaka Metro and Osaka City Bus services (except some bus routes)
Midosuji Line	1 day Daga	Hankyu Railway
Tanimachi Line	day Pass	6-chome
Yotsubashi Line		🔾 Hanshin Electric Railway ••• Osaka Umeda – Amagasaki, Osaka Namba – Amagasaki
Chuo Line		🔾 Keihan Electric Railway ····· Yodoyabashi – Sembayashi, Nakanoshima – Temmabashi
Sennichimae Line		⊖Kintetsu Railway········· Osaka Namba – Imazato, Osaka Abenobashi – Yata
K Sakaisuji Line		ONankai Electric Railway ····· Namba – Sakai, Namba – Nakamozu,
Nagahori Tsurumi-Ryokuchi Line	¥ <b>2,800</b>	Shiomibashi – Kishinosato-Tamade
Imazatosuji Line		*The pass excludes rides from Nankai Kansai Airport Station.
P New Tram Line		
		原工
Check!	The area the pass is valid	tracka     taka     tak
(Available for 1-day Pass)	for Osaka City Bus.	江坂 Shimoshinjo 線 2 相川 メート
Hankyu Railway		w12)Higashimikuni 下新庄 音 (11) 東三国
Keihan Electric Railway	Mikuni ≡⊠ Shir	
Nankai Electric Railway	Hankyu Takarazuka Line	Dainichi
Hanshin Electric Railway Kintetsu Railway	阪急宝塚本線	Nishinakajima-Minamigata (113) 大日
The pass is not applicable for JR Lines.	Hankyu Kobe Line	M14 <sup>西中島南方</sup> Awaji Hankyu Kyoto Line
	版急神戸本線 Vaprakiagung Juso	淡路  阪急京都本線 Minamikata Taishibashi-Imaichi
	Kalizakigawa +三 神崎川	南方 Tenjimbashisuji
*Lines not mentioned here are not available for	ake Area Edition)	M15Nakatsu         6-chome         05           中津         天神橋筋六丁目         05         112         Kadoma-Minan
use with the 1-day Osaka Amazing Pass (Os *The Osaka City Bus is also available with the	Osaka	T18 K11 T17 T16 Sembayashi
Amazing Pass (except IKEA Tsuruhama shut	la hua	$t_{totation} = 04$
and Universal Studios Japan™ shuttle bus).	Ossive Umada	03 61 63 Sekime-Seiku 117 118 36 128 2
*The route map is as of April 1, 2020.	Umec 大阪梅田 Umec 梅田	a ma 65 65 000 0gimachi 原目成有 Sekime 地
Hanshin Main Lir	1e Noda Fukushima	Higashi-Umeda
Amagasaki 尼崎	野田 福島 Nishi-Ui 西梅田	meda 東梅田 UAP 23 Kyobashi (12)
Nodahan: 野田		Minamimorimachi 13 15 N22
阪工 野田	Cabad	Keihan 南森町 ni Nakanoshima Line 64
版 描 神 が い た い に が 一 、 、 、 、 、 、 、 、 、 、 、 、 の の 、 の の の の		京阪中之島線 64 Gamo 4-chome
H.M.amba	Nakanoshima 06.08	28 Naniwabashi なにわ椿 28 29 Osaka Business Park (121) 第注四丁目
	(Osaka Internationa 08 (112) Yodoyabash Convention Center) Higobashi 淀屋相	ni (mp) O 30,15 O 大阪ビジネスパーク
Line 🕴	(大阪国際会議場) 肥後橋	Kitahama 天满橋 Y ZOZOZA
Universal Nishikujo Studios Japan 西北多		北京 31 32 73 34 74 33 35 Morinomiya
Studios Japan 西九条 ユニバーサル・ スタジオ・ジャパン	Hommachi (Y13) (21	
	Awaza	Sakaisuji-Hommachi Tanimachi 4-chome Midoribashi Nagata
C14 Kujo	阿波座 Nishiohashi 西大橋 西大橋	<sup>堺筋本町</sup> Nagahoribashi <sup>谷町四丁目</sup> 緑橋 長田
21 九条	514 N13 N14 Shinsaibashi (N1	5 M19 N16 N17 T24 N19 五造
Chive	e-mae Nishinagahori 西長堀 Y14 Yotsubashi	09 11 12 13 14 15 67 68 69 70 私屋町 私屋町
	JZaki 前千代崎 10 66	Nippombashi Tanimachi 9-chome Tsuruhashi Imazato
16 19 20 <sup>112</sup> <sub>Asashiobashi</sub>	S15 Namba (15) (51)	6 (M20) Osaka Namba S17 Kintetsu T25 Osaka Ilehommachi S19 S20
22 22 71 朝潮橋	// Sakuragawa 桜川	大版難波 上版單波 近鉄日本橋
Osakako 大阪港 17 Taipha	Sakuragawa 桜川	Amba Line Nara Line/Osaka Line Tsuruhashi Imazato 強波線 ・大阪線 鶴橋 今里 (522)
	Shiomibashi	Szz
Cosmosquare Cig コスモスクエア	汐見橋 Daikokucho 大国町 (M21)	Ebisucho (x18) Imamiyaebisu Imamiyaebisu
23		容 <sub>宮戎</sub> 80
Center-mae Nakafuto	Chi- I	
レードセンター前 (P11)中ふ頭	Shin-Imar 新	学宮 南巽
P12 P13 Kizugawa		K19/ 天王寺 W U U Minami-Osaka Line
P13 KiZugawa 木津川	<u></u>	・ Dobutsuen-mae 78 77 79 前大阪線 動物図前
P14 Ferry Terminal フェリーターミナル	Y18	
		Tengachaya 天下茶屋 T29 T30 T31 T32 T33
P16 24	Y19	Kishinosato-Tamade
217 (721) (713)	val Main Line	岸里玉出 (M24) (135)
Suminoekoen 住之江公園		
Courist Information	Nature Sun	hiyoshitaisha Nagai 42 43 Yao-minami
00 Free admission facilities	七道了	Nonkoj Kovo Lino Nakomozu Abiko
00 Facilities with benefits	46 47	Ndikai Kuya Line vakanizu Abitu 南海高野線 なかちず あごと (127)
	Sakai 4481	Sakaihigashi 45 Yata gan gan gan gan gan gan gan gan gan ga
	堺	

Anyone can use Free Wi-Fi when traveling around Osaka.

Osaka Free W:-Fi<sup>®</sup> Usaka Free W:-Fi<sup>®</sup> Lite

You can use it anywhere in Osaka and is very useful. You can connect easily and use unlimited internet for free !



- Kintetsu Railway Telephone Center
- Hankyu Railway Transportation Information Center
- Hanshin Electric Railway Osaka Umeda Station Master's Office
- Keihan Electric Railway Customer Center
- Nankai Electric Railway Nankai Telephone Center
- **a**050-3536-3957 **b**06-6133-3473 **b**06-6457-2267 **b**06-6945-4560 **b**06-6643-1005
- Kita-Osaka Kyuko Railway Railway Department Management Division
- Osaka Monorail Senri-Chuo Station
- Kansai International Airport General Information
- Osaka International Airport General Information

**206-6833-8951** 

**2**072-455-2500

**206-6856-6781** 

## Facilities you can enter/use for free

By showing the pass, you can enter/use each facility once, on the day(s) you use trains/buses (only once even with a 2-day pass). However, you can only use one from 02, 10, one from 19, 20, and one from 23, 22, 30.

30 - Jan 3, period between exhibits       © (Osaka Metro) Umeda Sta., (Hanky         03 HEP FIVE Ferris Wheel       No set closing days       © (Osaka Metro) Umeda Sta., Higast         04 Osaka Museum of Housing and Living       Free admission applies only to the regular exhibit and thematic exhibit       Tue, Dec 29 - Jan 2       © (Osaka Metro/Hankyu) Tenjimbast         05 Natural Spa NANIWANOYU       No set closing days       © Mon-Fri 10 am to 1 am, Sat-Sun 1	yu/Hanshin) Osaka Umeda Sta. re holiday until 8 pm) (Last entry: 30 min before closing) yu/Hanshin) Osaka Umeda Sta. st entry: 10:45 pm) hi-Umeda Sta., (Hankyu/Hanshin) Osaka Umeda Sta. ym) xperience. hisuji 6-chome Sta. from 8 am to 1 am (Last entry: 0 am) ke the bath. hisuji 6-chome Sta. e closes at 4:30 pm) planetarium.
KUCHU-TELEN OBSERVATORY Free admission until 6 pm       Open all year round       © (Osaka Metro) Umeda Sta., (Hanky © 10 am to 6 pm (Fri, Sat, day befor © 10 am to 6 pm (Fri, Sat, day befor © 0saka Metro) Umeda Sta., (Hanky © 10 am to 6 pm (Fri, Sat, day befor © 0saka Metro) Umeda Sta., (Hanky © 10 am to 6 pm (Fri, Sat, day befor © 0saka Metro) Umeda Sta., (Hanky © 10 am to 6 pm (Fri, Sat, day befor © 0saka Metro) Umeda Sta., (Hanky © 10 saka M	yu/Hanshin) Osaka Umeda Sta. re holiday until 8 pm) (Last entry: 30 min before closing) yu/Hanshin) Osaka Umeda Sta. st entry: 10:45 pm) hi-Umeda Sta., (Hankyu/Hanshin) Osaka Umeda Sta. m) xperience. hisuji 6-chome Sta. from 8 am to 1 am (Last entry: 0 am) ke the bath. hisuji 6-chome Sta. e closes at 4:30 pm) planetarium. ihan) Watanabebashi Sta.
30 - Jan 3, period between exhibits       © (Osaka Metro) Umeda Sta., (Hanky         03 HEP FIVE Ferris Wheel       No set closing days       © Ferris wheel 11 am to 11 pm (Las         04 Using       © (Osaka Museum of Housing and Living       © (Osaka Metro) Umeda Sta., Higast         05 HEP FIVE Ferris Wheel       No set closing days       © 10 am to 5 pm (Last entry: 4:30 p         05 Her statistic and thematic exhibit       Tue, Dec 29 - Jan 2       © (Osaka Metro/Hankyu) Tenjimbast         05 Natural Spa NANIWANOYU       No set closing days       © Mon-Fri 10 am to 1 am, Sat-Sun 1         05 Natural Spa NANIWANOYU       No set closing days       © (Osaka Metro/Hankyu) Tenjimbast	yu/Hanshin) Osaka Umeda Sta. st entry: 10:45 pm) hi-Umeda Sta., (Hankyu/Hanshin) Osaka Umeda Sta. m) xperience. hisuji 6-chome Sta. from 8 am to 1 am (Last entry: 0 am) ke the bath. hisuji 6-chome Sta. e closes at 4:30 pm) planetarium. ihan) Watanabebashi Sta.
Image: Second	hi-Umeda Sta., (Hankyu/Hanshin) Osaka Umeda Sta. mn) xperience. hisuji 6-chome Sta. from 8 am to 1 am (Last entry: 0 am) ke the bath. hisuji 6-chome Sta. e closes at 4:30 pm) planetarium. iihan) Watanabebashi Sta.
Living Free admission applies only to the regular exhibit and thematic exhibit       Tue, Dec 29 - Jan 2       Separate fee applies to Kimono et O (Osaka Metro/Hankyu) Tenjimbasi Separate fee applies to Kimono et O (Osaka Metro/Hankyu) Tenjimbasi A person with tattoos may not tak C (Osaka Metro/Hankyu) Tenjimbasi	xperience. hisuji 6-chome Sta. from 8 am to 1 am (Last entry: 0 am) ke the bath. hisuji 6-chome Sta. e closes at 4:30 pm) planetarium. ihan) Watanabebashi Sta.
No set closing days A person with tattoos may not tak () (Osaka Metro/Hankyu) Tenjimbasi	ke the bath. hisuji 6-chome Sta. e closes at 4:30 pm) planetarium. ihan) Watanabebashi Sta.
Mon (next weekday if heliday) 100 am to 5 nm (exhibit entrance	planetarium. ihan) Watanabebashi Sta.
OSaka Science Museum Year-end and New Year holidays ○ 9:30 am to 5 pm (exhibit entrance Additional fee is required for the p O(Saka Metro) Higobashi Sta., (Ke	9 pm departing every 0 and 30 min. *Additional cruise at 9:30 pm
Jul 13, 24, 25, Aug 8, from Jul to Sep. Dec 29 - Jan 3	4 pm. Inshin) Fukushima Sta., (Keihan) Nakanoshima Sta.
C3 The National Museum of Art, Osaka Free admission applies only to the collection exhibit B mon (next weekday if holiday), collection exhibit B mon Fri a exhibits C 28 - Jan 4, period between exhibits C 28 - Jan 4, period between	and Sat. (Last entry: 30 min before closing) ihan) Watanabebashi Sta.
Control Tombori River Cruise   Control Tombori River Cruise  Control Tombori River Cruise  Control Tombori River Cruise  Control Tombori River Cruise  Control Tombori River Cruise  Control Tombori River Cruise  Control Tombori River Cruise  Control Tombori River Cruise  Control Tombori River Cruise  Control Tombori River Cruise  Control Tombori River Cruise  Control Tombori River Cruise  Control Tombori River Cruise  Control Tombori River Cruise  Control Tombori River Cruise  Control Tombori River Cruise  Control Tombori River Cruise  Control Tombori River Cruise  Control Tombori River Cruise  Control Tombori River Cruise  Control Tombori River Cruise  Control Tombori River Cruise  Control Tombori River Cruise  Control Tombori River Cruise  Control Tombori River Cruise  Control Tombori River Cruise  Control Tombori River Cruise  Control Tombori River Cruise  Control Tombori River Cruise  Control Tombori River Cruise  Control Tombori River Cruise  Control Tombori River Cruise  Control Tombori River Cruise  Control Tombori River Cruise  Control Tombori River Cruise  Control Tombori River Cruise  Control Tombori River Cruise  Control Tombori River Cruise  Control Tombori River Cruise  Control Tombori River Cruise  Control Tombori River Cruise  Control Tombori River Cruise  Control Tombori River Cruise  Control Tombori River Cruise  Control Tombori River Cruise  Control Tombori River Cruise  Control Tombori River Cruise  Control Tombori River Cruise  Control Tombori River Cruise  Control Tombori River Cruise  Control Tombori River Cruise  Control Tombori River Cruise  Control Tombori River Cruise  Control Tombori River Cruise  Control Tombori River Cruise  Control Tombori River Cruise  Control Tombori River Cruise  Control Tombori River Cruise  Control Tombori River Cruise  Control Tombori River Cruise  Control Tombori River Cruise  Control Tombori River Cruise  Control Tombori River Cruise  Control Tombori River Cruise  Control Tombori River Cruise  Control Tombori River Cruise  Control Tombori River Cruise  Contr	1 pm to 9 pm, Sat/Sun/holidays 11 am to 9 pm departing every 0
Jul 13, 24, 25, Aug 8	n weekdays, and 10 am on Sat, Sun and holidays. he ticket during the daytime since evening cruises sell out , (Hanshin/Kintetsu) Osaka Namba Sta.
TO TOMBORI River JAZZ Boat Limited-period services Sat, Sun, holidays from Apr 25 to Nov 30 Jul 24, 25, Aug 8 bolidays from Jul 1 to Sep 13. A Each cruise	sat, Sun, holidays from Apr 25 to Jun 30, from Sep 19 to Nov 30 (except at 4:30 pm). ays from Apr 25 to May 31, Wed and Fri in Jun and from Sep 19 to Nov 30, Sat, Sun, up to the first 5 people. ervice will be suspended in case of rain. <u>A</u> Please check HP for the time schedule.
A You can only use one from 09, 10.	
	arts on the hour) tour. A Please come 5 minutes before the departure time. ., (Hanshin/Kintetsu) Osaka Namba Sta.
Dec 29 - Jan 1	., (Hanshin/Kintetsu) Osaka Namba Sta.
ZAZA Comedy Live Tue (open if holiday)	am, 1:30 pm, 2:30 pm, 3:30 pm (about 30 min long) only. ., (Hanshin/Kintetsu) Osaka Namba Sta.
	n, 3 pm (about 30 min long) languages. A Some extra performances may be scheduled. ., (Hanshin/Kintetsu) Osaka Namba Sta.
No set closing days	mbori route, 30 min for Osaka Castle route (one-way). e Wonder Pub ng. A Online reservation priority (https://wonderloop.jp) (Kintetsu) Kintetsu Nippombashi Sta.
Tempozan Giant Ferris Wheel Jan 13, 14 $\begin{tabular}{lllllllllllllllllllllllllllllllllll$	registration held until 30 min before closing)
☐ GLION MUSEUM Mon (next weekday if holiday) You may not enter if the facility is reserved. C (Osaka Metro) Osakako Sta.	un and holidays: 10 am to 8 pm (Last entry: 30 min before closing)
Image: Natural Open-air Hot Spring Spa Suminoe       No set closing days <sup>⊕</sup> 10 am to 2 am (Last entry: 1 am)          Image: No set closing days <sup>⊕</sup> (0 saka Metro) Suminoekoen Sta.	ke the bath.
Cruise Ship Santa Maria Day Cruise       Dec 31, Jan 12 - Feb 5 $\ensuremath{\mathfrak{S}}$ 11 am to 4 pm, departs every hou         (c) (0saka Metro) Osakako Sta.	ır (last departure may vary depending on the season)
20 Cruise Ship Santa Maria Twilight Cruise Limited-period services Sat, Sun, holidays from Apr 18 - Oct 31, and Dec 20-25, 2020 Cruise Ship Santa Maria (You may not go on board when the service is reserved.) Cruise Ship Santa Maria (You may not go on board when the service is reserved.) Cruise Ship Santa Maria (You may not go on board (You m	un and in Sep, at 7 pm in Jul and Aug, at 5:30 pm in Oct, at 4:30
You can only use one from 12 20.	
services are suspended when A Round-trip available (Only on the	st and last ship may vary depending on the day) day of usage of the pass. One way only depending on the time). Ikako Sta., USJ side: Universal City Port
Image: Construction of the sector of the	, Sun and holidays (Last entry: 2 h before closing) only or children (age 15 and under) only are not allowed. Adult LEGO Night. in case of congestion.
Sakishima Cosmo Tower Observatory       Mon (next weekday if holiday), Jan 1 <sup>⊗</sup> 11 am to 10 pm (Last entry: 30 m <sup>∧</sup> Open every day in August. <sup>©</sup> (Osaka Metro) Trade Center-mae	
BOAT RACE SUMINOE       No set closing days (available only when races are held in Suminoe)       2:30 pm to 8:45 pm (Last entry: 8 pm A Not applicable on the day of a big rac A Determined on the day of a big rac A Determined on the day of a big rac A Determined on the day of a big rac A Determined on the day of a big rac A Determined on the day of a big rac A Determined on the day of a big rac A Determined on the day of a big rac A Determined on the day of a big rac A Determined on the day of a big rac A Determined on the day of a D	ce, Year-end and New Year holidays. Check the website beforehand.

	Facility name	Closed days during the period	Hours/Reminder/Access
05	Osaka Castle Museum	olosca days daring the period	⊗ 9 am to 5 pm (Last entry: 30 min before closing). The opening hours may be extended in some
20	Usaka Gastie Museum		seasons.
		Dec 28 - Jan 1	Additional fee required for try-on experience of battle kabuto helmets and armors. (0saka Metro) Tanimachi 4-chome Sta., Morinomiya Sta., Osaka Business Park Sta., Temmabashi Sta., (Keihan) Temmabashi Sta.
26	Osaka Castle Nishinomaru Garden	Mon (next weekday if holiday), Dec 28 - Jan 4	9 am to 5 pm, until 4:30 pm in Nov - Feb (Last entry: 30 min before closing) (Osaka Metro) Tanimachi 4-chome Sta., Morinomiya Sta., Temmabashi Sta., (Keihan) Temmabashi Sta.
27	ILLUSION MUSEUM	No set closing days	<ul> <li> <sup>⊕</sup> 10 am to 5:30 pm (Last entry: 5 pm)         ▲ Separate fee applies to Magic show.     </li> <li> <sup>□</sup>(Osaka Metro) Tanimachi 4-chome Sta., Morinomiya Sta., Temmabashi Sta., (Keihan) Temmabashi Sta.      </li> </ul>
28	Osaka Suijyo Bus Aqua-Liner Limited time operation Apr 20, 2020 – Mar 19, 2021	Afternoon cruise on Jul 25. No set closing days in Jan and Feb.	<ul> <li>Osaka Castle Pier 10 am to 4 pm (1 service/hour, three other piers are also available for boarding)</li> <li>▲ Available for Osaka Castle/Nakanoshima round-trip course or Section course</li> <li>Osaka Castle Pier: (Osaka Metro) Osaka Business Park Sta., Kyobashi Sta., (Keihan) Kyobashi Sta.</li> </ul>
29	Okawa River Sakura Cruise Limited time operation Apr 1 - 19, 2020	Operated daily during the period	<ul> <li>O am to 7 pm</li> <li>Osaka Metro/Keihan) Temmabashi Sta.</li> </ul>
30	NAKANOSHIMA Night View Cruise Limited time operation Oct 1 – Nov 30, 2020	Mon (open if holiday)	© Departs at 5:40 pm, 6:10 pm, 6:40 pm (Osaka Metro/Keihan) Temmabashi Sta.
	A You can only use one from 28, 29, 30.		
31	Osaka-jo Gozabune Boat	Dec 28 - Jan 3	<ul> <li> <sup></sup> 10 am to 5:20 pm (Last cruise: 4:50 pm), until 5 pm in Nov - Feb (Last cruise: 4:30 pm) <sup>▲</sup> We recommend an early ticket exchange due to limited number of seats. <sup>□</sup> (Osaka Metro) Tanimachi 4-chome Sta., Morinomiya Sta., Osaka Business Park Sta., Temmabashi Sta., (Keihan) Temmabashi Sta.         </li> </ul>
32	Osaka Castle Yagura (Turret) Limited period showings: Sat, Sun and holidays, Apr 1 - Nov 29, 2020	No set closing days	<ul> <li>10 am to 4:30 pm (Last reception: 3:30 pm)</li> <li>Open every day from Apr 1 to 12, and every day except Mon on Jul 21 - Aug 30</li> <li>(Osaka Metro) Tanimachi 4-chome Sta., Morinomiya Sta., Temmabashi Sta., (Keihan) Temmabashi Sta.</li> </ul>
33	Osaka Museum of History Free admission applies only to the regular exhibit	Tue (next weekday if holiday), Dec 28 - Jan 4	<ul> <li>9:30 am to 5 pm (Last entry: 30 min before closing)</li> <li>(Osaka Metro) Tanimachi 4-chome Sta.</li> </ul>
34	Entrepreneurial Museum of Challenge and Innovation	Sun, Mon, holidays, Aug 13 - 15, Dec 25 - Jan 4	♂ 10 am to 5 pm, until 8 pm on Wed (Last entry: 30 min before closing) (Osaka Metro) Sakaisuji-Hommachi Sta.
35	Peace Osaka (Osaka International Peace Center)	Mon, days following holidays (except Sep – Nov), organization day (last day of the designated month), Dec 28 – Jan 4	<ul> <li>9:30 am to 5 pm (Last entry: 30 min before closing)</li> <li>(Osaka Metro) Morinomiya Sta., Tanimachi 4-chome Sta.</li> </ul>
36	Sakuya Konohana Kan	Mon (next weekday if holiday), Dec 28 - Jan 4	↔ 10 am to 5 pm (Last entry: 30 min before closing) (Osaka Metro) Tsurumi-Ryokuchi Sta.
37	Tsutenkaku Tower Free admission: all day from Mon to Fri, and after 6 pm on Sat, Sun and holidays	Open all year round	<ul> <li>↔ 8:30 am to 9:30 pm (Last entry: 30 min before closing)</li> <li>○ (Osaka Metro) Ebisucho Sta.</li> </ul>
38	Osaka Tennoji Zoo	Mon (next weekday if holiday), Dec 29 - Jan 1	
39	Keitakuen Garden	Mon (next weekday if holiday), Dec 29 - Jan 1	9:30 am to 5 pm, until 6 pm on Sat, Sun and holidays in May and Sep (Last entry: 30 min before closing) (Osaka Metro) Dobutsuen-mae Sta., Tennoji Sta., Ebisucho Sta., (Kintetsu) Osaka Abenobashi Sta.
40	Osaka City Museum of Fine Arts Free admission applies only to the collection exhibit	Mon (next weekday if holiday), Year-end and New Year holidays, period between exhibits	<ul> <li>         9:30 am to 5 pm (Last entry: 30 min before closing)         <ul> <li>             Qosaka Metro) Tennoji Sta., (Kintetsu) Osaka Abenobashi Sta.         </li> </ul> </li> </ul>
41	Shitennoji Temple (Chushingaran, Hombo Garden)	Open all year round (except for the garden)	Or Apr - Sep: 8:30 am to 4:30 pm, Oct – Mar: 8:30 am to 4 pm (Last reception to the garden: 30 min before closing) Operating Match Spittenesii, and Vubiccella Chapter (Last reception)
42	Nagai Botanical Garden	Mon (next weekday if holiday), Dec 28 - Jan 4	<ul> <li>(Osaka Metro) Shitennoji-mae Yuhigaoka Sta.</li> <li>9:30 am to 5 pm, until 4:30 pm in Nov - Feb (Last entry: 30 min before closing)</li> <li>(Osaka Metro) Nagai Sta.</li> </ul>
43		Mon (next weekday if holiday),	
1	Free admission applies only to the regular exhibit Dec 28 - Jan 4 (0.000 (0.000 (0.000 (0.000 (0.000 (0.000 (0.000 (0.000 (0.000 (0.000 (0.000 (0.000 (0.000 (0.000 (0.000 (0.000 (0.000 (0.000 (0.000 (0.000 (0.000 (0.000 (0.000 (0.000 (0.000 (0.000 (0.000 (0.000 (0.000 (0.000 (0.000 (0.000 (0.000 (0.000 (0.000 (0.000 (0.000 (0.000 (0.000 (0.000 (0.000 (0.000 (0.000 (0.000 (0.000 (0.000 (0.000 (0.000 (0.000 (0.000 (0.000 (0.000 (0.000 (0.000 (0.000 (0.000 (0.000 (0.000 (0.000 (0.000 (0.000 (0.000 (0.000 (0.000 (0.000 (0.000 (0.000 (0.000 (0.000 (0.000 (0.000 (0.000 (0.000 (0.000 (0.000 (0.000 (0.000 (0.000 (0.000 (0.000 (0.000 (0.000 (0.000 (0.000 (0.000 (0.000 (0.000 (0.000 (0.000 (0.000 (0.000 (0.000 (0.000 (0.000 (0.000 (0.000 (0.000 (0.000 (0.000 (0.000 (0.000 (0.000 (0.000 (0.000 (0.000 (0.000 (0.000 (0.000 (0.000 (0.000 (0.000 (0.000 (0.000 (0.000 (0.000 (0.000 (0.000 (0.000 (0.000 (0.000 (0.000 (0.000 (0.000 (0.000 (0.000 (0.000 (0.000 (0.000 (0.000 (0.000 (0.000 (0.000 (0.000 (0.000 (0.000 (0.000 (0.000 (0.000 (0.000 (0.000 (0.000 (0.000 (0.000 (0.000 (0.000 (0.000 (0.000 (0.000 (0.000 (0.000 (0.000 (0.000 (0.000 (0.000 (0.000 (0.000 (0.000 (0.000 (0.000 (0.000 (0.000 (0.000 (0.000 (0.000 (0.000 (0.000 (0.000 (0.000 (0.000 (0.000 (0.000 (0.000 (0.000 (0.000 (0.000 (0.000 (0.000 (0.000 (0.000 (0.000 (0.000 (0.000 (0.000 (0.000 (0.000 (0.000 (0.000 (0.000 (0.000 (0.000 (0.000 (0.000 (0.000 (0.000 (0.000 (0.000 (0.000 (0.000 (0.000 (0.000 (0.000 (0.000 (0.000 (0.000 (0.000 (0.000 (0.000 (0.000 (0.000 (0.000 (0.000 (0.000 (0.000 (0.000 (0.000 (0.000 (0.000 (0.000 (0.000 (0.000 (0.000 (0.000 (0.000 (0.000 (0.000 (0.000 (0.000 (0.000 (0.000 (0.000 (0.000 (0.000 (0.000 (0.000 (0.000 (0.000 (0.000 (0.000 (0.000 (0.000 (0.000 (0.000 (0.000 (0.000 (0.000 (0.000 (0.000 (0.000 (0.000 (0.000 (0.000 (0.000 (0.000 (0.000 (0.000 (0.000 (0.000 (0.000 (0.000 (0.000 (0.000 (0.000 (0.000 (0.000 (0.000 (0.000 (0.000 (0.000 (0.000 (0.000 (0.000 (0.000 (0.000 (0.000 (0.000 (0.000 (0.000 (0.000 (0.000 (0.000 (0.000 (0.000 (0.000		
44	Sakai Risho no Mori (Sakai Plaza of Rikyu and Akiko)	3rd Tue (next weekday if holiday), Dec 29 - Jan 3	9 9 am to 6 pm (Last entry: 5:30 pm), Tea ceremony experience: 10 am to 5 pm (Last entry: 4:45 pm) (Nankai) Sakai Sta.
45	Sakai City Museum	Mon (open if holiday), Dec 28 - Jan 4	9 9:30 am to 5:15 pm (Last entry: 4:30 pm) (Nankai) Sakaihigashi Sta.
46	Sakai Municipal Machiya Historical Museum Seigakuin	Tue (next weekday if holiday), Dec 29 - Jan 3	<ul> <li>③ 10 am to 5 pm (Last entry: 4:30 pm)</li> <li>☑ (Nankai) Shichido Sta.</li> </ul>
47	Sakai Municipal Machiya Historical Museum Yamaguchi Residence	Tue (next weekday if holiday), Dec 29 - Jan 3	<ul> <li> <sup></sup> 10 am to 5 pm (Last entry: 4:30 pm)          <sup></sup> (Nankai) Shichido Sta.      </li> </ul>
1	Separate fares are required for Kita-Osa the pass.	aka Kyuko and Osaka Monorail,	and also for the sections on Hankyu Railway and Keihan Electric Railway that are not covered by
48	Expo'70 Commemorative Park (Natural and Cultural Gardens, Japanese Garden)	Wed, Dec 28 - Jan 1	<ul> <li></li></ul>
49	Redhorse OSAKA WHEEL (Ferris Wheel)	No set closing days (closed same days as	<ul> <li>↔ 10 am to 10 pm (Last entry: 9:40 pm)</li> <li>▲ Available only for a regular gondola</li> <li>(Osaka Monorail) Bampaku-kinen-koen Sta.</li> </ul>
		EXPOCITY)	Usaka Monoralij Bampaku-kinen-koen Sta. Hours A Reminder Access



### Check each facility's business condition beforehand!!

Each facility may close temporarily due to weather, maintenance or events. Please inquire at the facility for details.

For 07, 09, 10, 15, 19, 20, 21, 28, 29, 30, 31 and 66, other than the above reasons, the service is subject to change without notice due to river condition and maintenance of the cruise ship.

You cannot reserve by a phone call or go on board when all seats are taken. For **05** and **18**, towel is not included.

For 07, 09 or 10, 19, 20, 21, 31, you need to exchange for a boarding pass. There will be no refund even if you could not use the facility.

## iiles where you can get benefits

Present the pass and coupons on the Guide & Coupon app so you can receive benefits at about 28 facilities. See page 4 and 5 for details of benefits.

\*Usable many times until April 30, 2021. \*See the back cover for details of the Guide & Coupon app.

Facility name	Closed days during the period	Hours/Regular fee/Reminders/Access
O3 The National Museum of Art, Osaka	Mon (next weekday if holiday), Dec 28 – Jan 4, period between exhibits	<ul> <li>3 10 am to 5 pm, until 8 pm on Fri and Sat (Last entry: 30 min before closing)</li> <li>Y Depends on the exhibit</li> <li>Y Osaka Metro) Higobashi Sta., (Keihan) Watanabebashi Sta.</li> </ul>
LEGOLAND <sup>®</sup> Discovery Center Osaka	No set closing days (closed same days as Tempozan Marketplace)	<ul> <li>The café inside the facility is closed on the same day as LEGOLAND<sup>®</sup> Discovery Center Osaka (see page 2).</li> <li><adjoining shop=""></adjoining></li> <li>11 am to 8 pm</li> <li>(Osaka Metro) Osakako Sta.</li> </ul>
<b>37</b> Tsutenkaku Tower Special Outdoors Observation Platform Tembo Paradise	Open all year round	<ul> <li>3 10 am to 6 pm, until 8 pm on Sat and Sun (Last entry: 15 min before closing)</li> <li>3 500 yen (Admission for Tsutenkaku Tower is required separately.)</li> <li>○ (Osaka Metro) Ebisucho Sta.</li> </ul>
វា VR ZONE OSAKA	No set closing days	<ul> <li> <sup>®</sup> 11 am to 10:30 pm (Last entry: 1 h before closing)         <sup>№</sup> Holiday free pass 4,400 yen, Weekday free pass 3,500 yen, Night pass 2,600 yen, etc.         <sup>●</sup> (Osaka Metro) Umeda Sta., Higashi-Umeda Sta., (Hankyu/Hanshin) Osaka Umeda Sta.         </li> </ul>
62 The Osaka City Tour Bus OSAKA SKY VISTA	No set closing days	<ul> <li></li></ul>
🚯 Kids Plaza Osaka	$2^{nd}$ and $3^{nd}$ Mon (next weekday if holiday), open every day in Aug (except Aug 24), Sep 1 – 4, Dec 28 – Jan 2	<ul> <li> <sup> </sup></li></ul>
The Museum of Oriental Ceramics, Osaka	Mon (next weekday if holiday), Dec 28 – Jan 4, period between exhibits	<ul> <li>9:30 am to 5 pm (Last entry: 30 min before closing)</li> <li>Depends on the exhibit</li> <li>Special exhibits and thematic exhibits (- Apr 12, Apr 25 - Aug 16, Aug 29 - Nov 23, Dec 5 - Mar 28, 2021)</li> <li>Check the website beforehand.</li> <li>(Osaka Metro) Kitahama Sta., (Keihan) Naniwabashi Sta., Kitahama Sta.</li> </ul>
<ul><li>65 Round 1 Umeda Store</li><li>67 Round 1 Sennichimae Store</li></ul>	Open all year round	<ul> <li>Open 24 hours (Amusement Corner: until 1 am)</li> <li>From 500 yen</li> <li>Umeda Store: (Osaka Metro) Umeda Sta., (Hankyu/Hanshin) Osaka Umeda Sta.</li> <li>Sennichimae Store: (Osaka Metro/Nankai) Namba Sta., (Hanshin/Kintetsu) Osaka Namba Sta.</li> </ul>
Maniwa Exploration Cruise with Rakugo comedians Limited time operation Apr 13, 2020 – Mar 19, 2021	Jul 13, 24, 25, Aug 8, Dec 29 - Jan 3	<ul> <li>№ 12 am, 2 pm, 4 pm (Sat, Sun and holidays only), 7 pm (Fri and Sat in Apr – Nov only)</li> <li>№ 3,000 yen (Spring Special Period: – Apr 12, 2020, Mar 20 - Apr 11, 2021, 3,500 yen, no discount available)</li> <li>(Osaka Metro) Namba Sta., (Hanshin/Kintetsu) Osaka Namba Sta.</li> </ul>
68 Don Quijote Dotombori Ferris Wheel "Ebisu Tower"	No set closing days	<ul> <li> <sup>®</sup> 11 am to 11 pm (Last entry: 10:45 pm)          <sup>№</sup> Regular pass: 600 yen, VR Gondola: 1,600 yen      </li> <li> <sup>®</sup> (Osaka Metro/Nankai) Namba Sta., (Hanshin/Kintetsu) Osaka Namba Sta.     </li> </ul>
69 NINJA Trick House (EDION Namba Main Store)	No set closing days (closed same days as EDION Namba Main Store)	<ul> <li>№ 10:30 am to 9 pm (Last entry: 8:30 pm)</li> <li>№ 1,000 yen</li> <li>(Osaka Metro/Nankai) Namba Sta., (Hanshin/Kintetsu) Osaka Namba Sta.</li> </ul>
70 GIRAFFE JAPAN	Open all year round	<ul> <li>8 pm to 2 am</li> <li>Sun – Thu: Male 2,500 yen, Female 1,000 yen. Fri, Sat, day before holiday: Male 3,000 yen, Female 1,500 yen</li> <li>Customers under age 20 can't enter.</li> <li>(Osaka Metro/Nankai) Namba Sta., (Hanshin/Kintetsu) Osaka Namba Sta.</li> </ul>
71 Kaiyukan	Jan 13, 14	<ul> <li>№ 10 am to 8 pm (Last entry: 1 h before closing) (changes by season)</li> <li>№ 2,400 yen</li> <li>(Osaka Metro) Osakako Sta.</li> </ul>
72 Soraniwa Onsen OSAKA BAY TOWER	No set closing days (closed once a month)	<ul> <li> <sup> </sup></li></ul>
🔀 SAKUYA LUMINA	No set closing days	<ul> <li>Sunset to 10 pm (Last entry: 1 h before closing)</li> <li>Adult (18 and older) 3,200 yen, Age 13 – 17 and Senior (65 and older) 2,200 yen, child (Age 4 – 12) 1,200 yen</li> <li>(Osaka Metro/Keihan) Temmabashi Sta.</li> </ul>
74 Yamamoto Noh Theater	No set closing days, Aug 11 – 15, Jan 1 – 5	<ul> <li>9 am to 5 am</li> <li>Star performances including Kamigata Traditional Performing Arts Night for Beginners, etc. 3,500 yen</li> <li>5,500 yen</li> <li>(Osaka Metro) Tanimachi 4-chome Sta.</li> </ul>

\*Regular fee is for an adult.

\*The fee is subject to change. Please inquire at the facility for details such as the regular fee.

↔ Hours ¥ Regular fee ▲ Reminder 😫 Access 

Check the website for facilities' latest information. Osaka Amazing Pass O https://www.osp.osaka-info.jp/en/



Facility name	Closed days during the period	Hours/Regular fee/Reminders/Access
<b>75</b> Taishu Engeki (popular drama) RAIBUZA Kyobashi Theater	No set closing days, Dec 26 – 31	<ul> <li>(afternoon show) 12 am to 3 pm (doors open at 11 am), [evening show] 5 pm to 8 pm (doors open at 4:15 pm)</li> <li>1,900 yen</li> <li>Not valid for the special performance days.</li> <li>Additional 100 yen is required for a rental cushion.</li> <li>(0saka Metro/Keihan) Kyobashi Sta.</li> </ul>
<b>73</b> MITSUI OUTLET PARK OSAKA TSURUMI	No set closing days	<ul> <li>Shop: 11 am to 8 pm (from 10 am on Sat, Sun and holidays), restaurant: 11 am to 9 pm (from 10 am on Sat, Sun and holidays)</li> <li>(Osaka Metro) Kadoma-Minami Sta.</li> </ul>
<b>77</b> HARUKAS 300 (The Observatory)	Open all year round	<ul> <li></li></ul>
<b>73</b> SEGA Abeno Q's Mall SEGA VR AREA ABENO	Open all year round	<ul> <li>310 am to 9:30 pm (Last entry: 9 pm)</li> <li>2,000 yen</li> <li>(Osaka Metro) Tennoji Sta., (Kintetsu) Osaka Abenobashi Sta.</li> </ul>
72 ABENO HARUKAS Art Museum	In some months, Year-end and New Year holidays, and period between exhibits *Subject to change	<ul> <li>⊙ 10 am to 6 pm, until 8 pm on Tue - Fri (Last entry: 30 min before closing)</li> <li>☑ Depends on the exhibit</li> <li>☑ (Osaka Metro) Tennoji Sta., (Kintetsu) Osaka Abenobashi Sta.</li> </ul>
80 Spa World Onsen from around the World	Open all year round	<ul> <li>№ 10 am to 8:45 am (some areas such as the pool and shops within the facility may close depending on the season)</li> <li>Adults (age 12 or older) from 1,300 yen, Children (age under 12) from 1,000 yen</li> <li>Discount available for special period. Inquire facility for period details.</li> <li>(0saka Metro) Dobutsuen-mae Sta., (Nankai) Shin-Imamiya Sta.</li> </ul>
A You cannot take Nankai Electric Railway trains with the 2-day pass. If you are visiting a facility in the Sakai area with the 2-day pass, you need a separate fare to go to the nearest station.		
81 Sakai City Traditional Crafts Museum	No set closing days, Dec 29 – Jan 3	<ul> <li>↔ 10 am to 5 pm</li> <li>(Nankai) Sakai Sta.</li> </ul>
A Separate fares are required for Kita-Osaka Kyuko and Osaka Monorail, and also for the sections on Hankyu Railway and Keihan Electric Railway that are not covered by the pass.		
82 EXPOCITY	No set closing days	<ul> <li>Shop/food court: 10 am to 9 pm, restaurant area: 11 am to 10 pm *Some shops may have different hours.</li> <li>Free (Entertainment facilities have their own rates.)</li> <li>(Osaka Monorail) Bampaku-kinen-koen Sta.</li> </ul>
83 NIFREL	No set closing days (closed same days as EXPOCITY)	<ul> <li>№ 10 am to 8 pm (Last entry: 7 pm) (changes by season)</li> <li>♀ 2,000 yen</li> <li>○ (Osaka Monorail) Bampaku-kinen-koen Sta.</li> </ul>
84 VS PARK	No set closing days (closed same days as EXPOCITY)	<ul> <li>※ 10 am to 9 pm, 9 am to 9 pm on Sat, Sun and holidays (Last entry: 7 pm)</li> <li>¥ 2,800 yen</li> <li>☑ (Osaka Monorail) Bampaku-kinen-koen Sta.</li> </ul>
85 OSAKA ENGLISH VILLAGE	No set closing days (closed same days as EXPOCITY)	<ul> <li>※ 10 am to 6 pm ▲ Ticket sales: 9:30 am to 5 pm</li> <li>※ From 1,650 yen (Check the facility website beforehand)</li> <li>② (Osaka Monorail) Bampaku-kinen-koen Sta.</li> </ul>

A For 🥴 and 🕢 customers under age 18 can only use the facility until 10 pm according to the law. They cannot use the facility even if accompanied by a person of 18 years and above. We may ask you to present your ID such as passport to confirm your age.

For 70, customers under age 20 cannot enter.



### Check each facility's business condition beforehand!!

Each facility may close temporarily due to weather, maintenance or events. Please inquire at the facility for details.

### INSTRUCTIONS &

### Notes Regarding Use of the Osaka Amazing Pass

- The use time for 1-day pass for free admission facilities is from its opening until closing time on the day of use. For use on public transport is from the first service to the last service on the day of use. (It does not cover a 24-hour period from the first use.)
- The use time for 2-day pass for free admission facilities is from its opening until closing time on the first day and the next day of use. For use on public transport is from the first service on the day of first use to the last service on the next day. (It does not cover a 48-hour period from the first use.)

\*Facilities and public transport do not operate 24 hours.

- Prices are the same for adults and children
- ► Use the automatic ticket gate in the station or card slot of bus's payment machine when taking trains or buses.
- When you want to enter admission-free facilities, show the pass at the entrance of each facility.
- When you enter facilities which you can use a coupon, show the pass and the coupon at the entrance of each facility. In order to use a coupon on the Guide & Coupon app, you need to register the barcode number indicated on the front of the pass after purchasing it (the coupons can be used until April 30, 2021).
- When you put the pass through the ticket gate of trains and buses, the date which the pass can be used will be printed on the back of the pass. If you want to visit a facility before your first ride, staff will write the day on the back of the card.
- When using the transportation pass outside of the valid area, a separate train/bus fare is

needed. Please ask the station staff.

- ►To use Kintetsu, Nankai or Keihan lines' special express trains with reserved seats, you will also need to pay an extra charge such as a special express fee.
- Please let the station staff know if the magnetic strip of your pass no longer works or if you're unable to use it on train/bus ticket gates.
- Passes cannot be reissued even if lost.
- Refunds are only possible during the valid period printed on the back of the passes and for passes that are completely unused. See the location you purchased the pass for refunds. In that case, a prescribed refund charge is required. For a refund of an exchange coupon purchased at a travel agency, please contact the agency if the coupon is not yet exchanged. Refunds will not be given after the exchange. Also, refunds will not be given for an Osaka Amazing Pass purchased from a travel agency. ►You cannot exchange a 1-day pass for a 2-day pass, or vice versa.
- For special exhibits, extra charges are required. Please confirm with each facility for details. Refunds will not be given after usage of the transportation pass, even if some of the transportation services are suspended, or some facilities are closed temporarily. Also, exchanges or refunds will not be given due to weather, etc.
- When using the pass illegally, the pass and coupons will become invalid and recalled. Extra admission fees and usage fees will be collected according to the rules of each facility.
- Coupons and the pass cannot be used in conjunction with other discounts.
- Some details of the Osaka Amazing Pass might change without notice
- We will not bear any responsibilities for trouble with the Osaka Amazing Pass purchased out of the official store (including net auctions and resale).
- All things relating to transportation conform to the Conditions of Carriage of the transportation facility you use.



coupons for facilities and shops with benefits as many times as you wantil

\*Unlimited use of the coupons is the privilege only on the App.

### **Sales Locations**

<ul> <li>1-day pass • 2-day pass</li> <li>All stationmasters' offices at Osaka Metro Station</li> <li>Commuter pass sales counter at Osaka Metro Stations</li> <li>Osaka Metro Information Counter</li> </ul>	<ul> <li>Major private railway static</li> <li>Hankyu Railway</li> </ul>	Information counter at Osaka Umeda, Juso, Awaji stations, and Hankyu Tourist Center, OSAKA-UMEDA	
(Shin-Osaka, Umeda, Namba) • Tourist Information SHIN-OSAKA • Tourist Information OSAKA • Tourist Information NAMBA	<ul> <li>Hanshin Electric Railway</li> <li>Keihan Electric Railway</li> </ul>	Stations between Osaka Umeda and Amagasaki, stations on Hanshin Namba Line (Except when staff is absent) Station office at Nakanoshima, Yodoyabashi, Temmabashi and Kyobashi stations Counter at Osaka Namba, Osaka Uehommachi, Tsuruhashi, and Osaka Abenobashi stations	
Kansai Tourist Information Center     Tourist Information Plaza Kanku Machidokoro     Major hotels in Osaka City	<ul> <li>Kintetsu Railway</li> <li>Naraksi Electric Reikusu</li> </ul>		
	<ul> <li>Nankai Electric Railway</li> <li>Tourist Information OSAKA</li> </ul>	Stations between Namba and Sakai, Shiomibashi and Nakamozu (except some stations such as unmanned stations)	
• Tourist information Shin-USAKA	• Tourist information USAKA		
North Exit (Hankyu Building Conecting Passage)     EKI Marché SHIN-OSAKA       JR Tokai Tickets     Ecentral Gate       Travel Service Center     Shinkansen       Still-OSAKA     Concourse       JR Tokai Tickets     JR Tokai Tickets	LUCUA 1100 LUCUA 1100 Travel Central Conce Central Ticket Dentral Conce Central Conce Cen	Midosuji North Gate Midosuji Stainces Midosuji Gate Midosuji Gate	

#### 1F · Osaka Metro In the Travel Service Center SHIN-OSAKA JR Shin-Osaka Station 3rd Floor Concourse

H

**II#**#

South Gate JR Tickets East Gate

2F • Osaka Metro

Hours 8 am to 10 pm

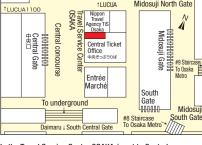
Bunraku doll

### Ticket sales 8 am to 10 pm [Closed] Open all year round

ari Byotan 🗖

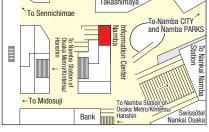
Entrée N

West Exit



In the Travel Service Center OSAKA / next to Central Ticket Office in front of Central Gate. JR Osaka Station 1st floor

Hours 7 am to 11 pm Ticket sales) 8 am to 10 pm [Closed] Open all year round



In the Information Center Namba Nankai Namba Station 1st Floor

Hours 9 am to 8 pm (10 am to 6 pm from Dec 31 to Jan 3) Ticket sales 9 am to 8 pm Closed Open all year round

\*Office hours are subject to change. Search (

**Osaka Amazing Pass** Q for details.

